


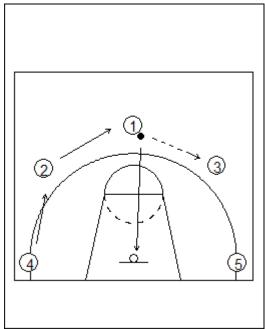


Mario DeSisti: Passing game for young players



Passing game for youth

Everyone one can play every position. We do not want to label children at a young age. It begins with a 5 player shell.

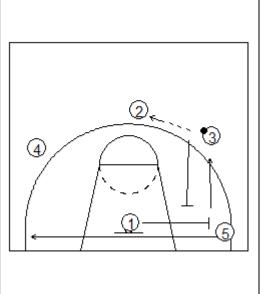


Diagonal pass

On the diagonal pass the passer runs a give and go cut to the rim. The players on the help side move to fill the spots vacated.

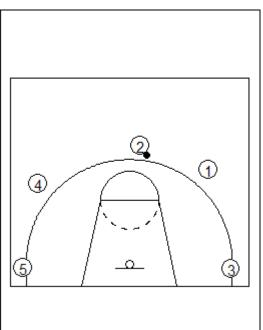
2

1



Horizontal pass

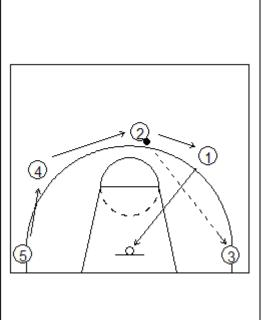
On this pass the post player sets a back screen for the ball side corner. This is immediately followed by a down screen.



The offense is now ready to continue.

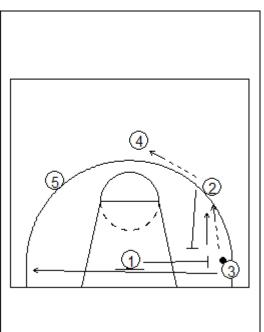
The beauty of the offense is that the players are starting to learn the movement concepts for the passing game that will be learned at an older age.

4



Skip pass

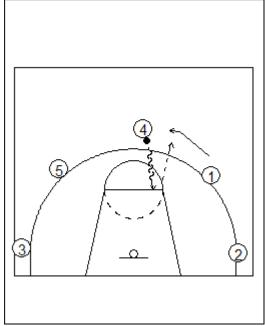
The player that is skipped dives to the rim. The other players rotate.



Continuity

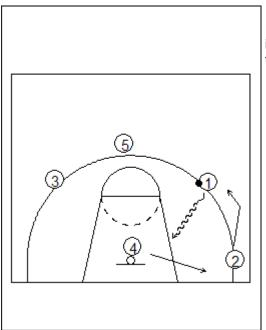
The offense continues the same as before. There are endless possibilities for movement that the players can use.

6



Penetration

This is always a great option since the middle of the floor is usually open.



If penetration occurs when a player is inside he/she can always move to enlarge the defense.